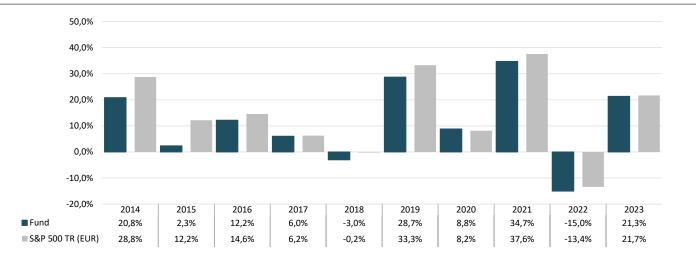
Annual Historic Returns (%)

01.01.2013 - 31.12.2022

This chart shows the fund's performance as the percentage loss or gain per year over the last 10 years against its benchmark.

IMGA AÇÕES AMÉRICA (Unit Class A)



Past performance is not a reliable indicator of future performance. Markets could develop very differently in the future. It can help you to assess how the fund has been managed in the past and compare it to its benchmark.

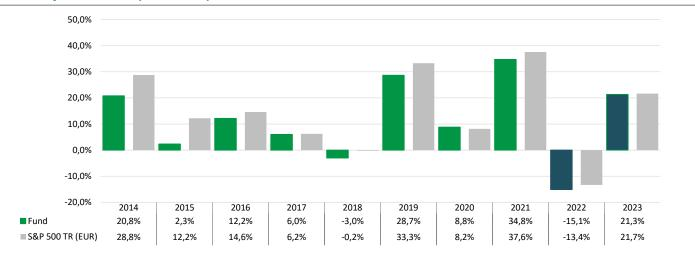
Fund established in January 17^{th,} 2000, with Unit Class A.

Annual Historic Returns (%)

31.12.2013 - 31.12.2023

This chart shows the fund's performance as the percentage loss or gain per year over the last 10 years against its benchmark.

IMGA AÇÕES AMÉRICA (Unit Class R)



Past performance is not a reliable indicator of future performance. Markets could develop very differently in the future. It can help you to assess how the fund has been managed in the past and compare it to its benchmark.

Fund established on January 17th, 2000. Unit Class R lauched in May 3rd, 2021.

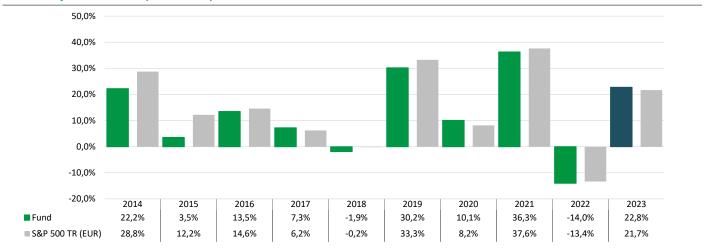
For the period preceding the Unit Class launche data is presented a simulated performance by taking the performance of Unit Class A of the same fund.

Annual Historic Returns (%)

31.12.2013 - 31.12.2023

This chart shows the fund's performance as the percentage loss or gain per year over the last 10 years against its benchmark.





Past performance is not a reliable indicator of future performance. Markets could develop very differently in the future. It can help you to assess how the fund has been managed in the past and compare it to its benchmark.

Fund established on January 17th, 2000. Unit Class I lauched on February 14th, 2022.

For the period preceding the Unit Class launche data is presented a simulated performance by taking the performance of Unit Class A of the same fund.