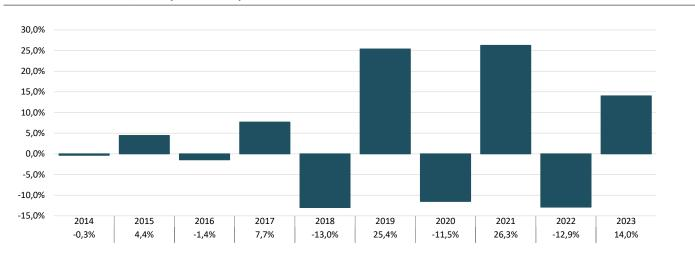
Annual Historic Returns (%)

31.12.2013 - 31.12.2023

This chart shows the fund's performance as the percentage loss or gain per year over the last 10 years.

IMGA EUROPEAN EQUITIES (Unit Class A)



Past performance is not a reliable indicator of future performance. Markets could develop very differently in the future. It can help you to assess how the fund has been managed in the past.

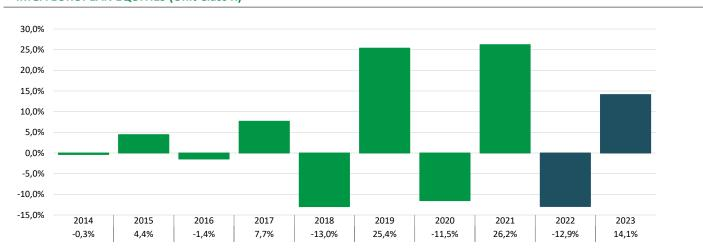
Fund established in March 19th, 1990, with Unit Class A.

Annual Historic Returns (%)

31.12.2013 - 31.12.2023

This chart shows the fund's performance as the percentage loss or gain per year over the last 10 years.

IMGA EUROPEAN EQUITIES (Unit Class R)



Past performance is not a reliable indicator of future performance. Markets could develop very differently in the future. It can help you to assess how the fund has been managed in the past.

Fund established in March 19th, 1990. Unit Class R lauched in May 3rd, 2021.

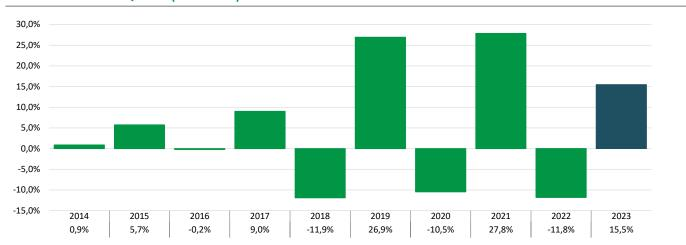
For the period preceding the Unit Class launche data is presented a simulated performance by taking the performance of Unit Class A of the same fund.

Annual Historic Returns (%)

31.12.2013 - 31.12.2023

This chart shows the fund's performance as the percentage loss or gain per year over the last 10 years.

IMGA EUROPEAN EQUITIES (Unit Class I)



Past performance is not a reliable indicator of future performance. Markets could develop very differently in the future. It can help you to assess how the fund has been managed in the past.

Fund established on March 19th, 1990. Unit Class I lauched on January 27th, 2022.

For the period preceding the Unit Class launche data is presented a simulated performance by taking the performance of Unit Class A of the same fund.